# **Transcript Request Instructions**

Log in to Naviance through CLEVER:


https://www.browardschools.com/sso

Username: 06-student number Password: Pmm/dd/yyyy

Once you are logged in, click on the Naviance app:

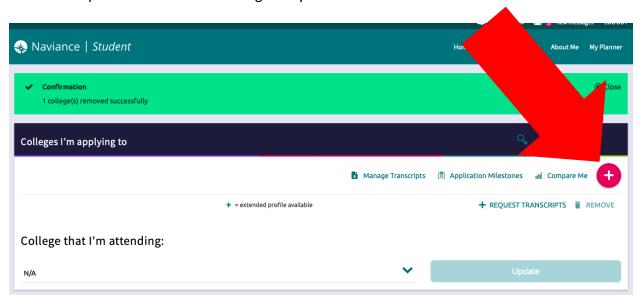
## Before you start:

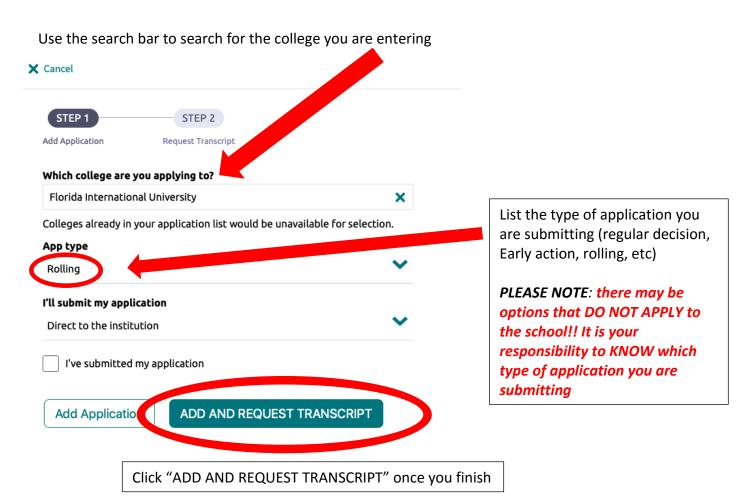
- These instructions are for transcript requests for university admissions.
- If you applied on the COMMON APP or COALITION, you DO NOT NEED TO REQUEST A TRANSCRIPT HERE! That is done by your counselor directly IN the COMMON APP/Coalition.



Naviance | Student Ho te Colleges O reers About Me My Planner COLLEGES Welcome, HARDLEY! COLLEGES Search for Colleges Type a college name COLLEGES I'm applying to **⊗** Close earch Colleges > 1 college(s) removed successfully ply to College > Scholarships and Money College Timeline! My Favorites COLLEGES I'm thinking about Hello Class of 2021!!! So here we are! You are seniors and your road to college is here! Go for it! COLLEGES I'm applying to

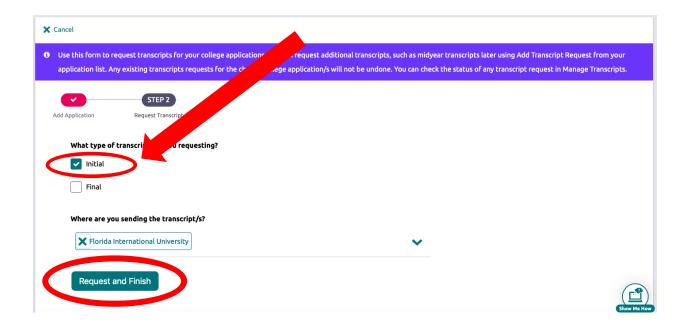
## Click on the pink + button to add colleges to your list





# SELECT "INITIAL" for "TYPE OF TRANSCRIPT"

## Click "REQUEST AND FINISH" button



You can check the STATUS of when it was sent by looking under "OFFICE MATERIALS"

If it says pending, it has not been sent from CA yet. If it says SENT, it was sent to the university and you much check with the UNIVERSITY on the status

